

PUSH POWER Product data sheet

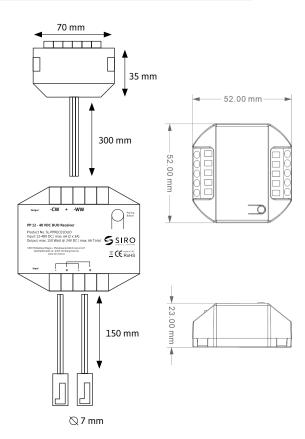


SL-PPREC01DUO

12 - 48V DC DUO Receiver



TECHNICAL DRAWING



PRODUCT FEATURES

- ▶ 12 48V DC DUO receiver as receiver for push power switch
- ▶ Ready to plug in for connecting SIRO MONO LED lights
- ▶ Up to 10 switch buttons (2-way or 4-way switches) or switch components can be connected.
- Radio-based range up to 80 meters.
- ▶ Functions: ON OFF DIMMING setting the COLOR TEMPERATURE
- Product has a memory function (last light setting)
- ▶ Repeater Mesh function to activate & deactivate

ASSEMBLY

▶ The product can be stuck on or placed individually

DIMENSIONS

▶ Housing dimensions (LxDxH): 52 x 52 x 23 mm

Distributor box dimensions (LxWxH): 70 x 35 x 16 mm

TECHNICAL FEATURES

Transfer protocol: RF 433 mhz

Range (without mesh): 30 meters (indoors)

▶ IP Rating: IP20

▶ Entrance: 12 - 24 - 48V DC

2 x 150 mm connection cable with SIRO MONO plug

2 x 3A = max 72 Watt @24V DC

Output power: 144 Watt @ 24V DC

1 x 150 mm connection cable (AWG20) with

6-way distribution

6A per connection = 144 Watt @ 24V DC

6A total = 144 Watt @ 24V DC

Receiver Sensitiy: -110dBm
Dimming method: PWM 1000 Hz

▶ Operating temperature: 0°C to 55°C

SAFETY AND INSTALLATION INSTRUCTIONS

- This product is not a toy and is not suitable for children!
- ► The SIRO LED system is only suitable for indoor use. Unprotected outdoor use is not permitted. Contact with moisture must be avoided at all costs!



GENERAL FUNCTIONS

1, 2, 3, 42 or 4-way buttonsSingle click:Switching on or offClick and hold:Dimming 0 - 100%

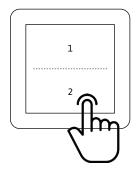
Click and hold when switched off: Night mode (5% brightness)

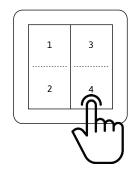
Single click with door sensor Switching on or off

Single-click CCT rocker: 5 color levels (warm white - cool white)

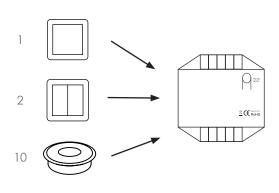
Click and hold CCT rocker: stepless adjustment of the

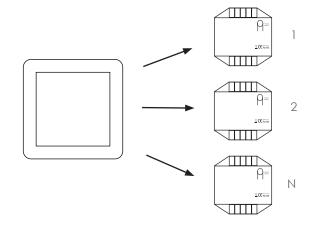
Color temperature





POSSIBLE COMBINATIONS





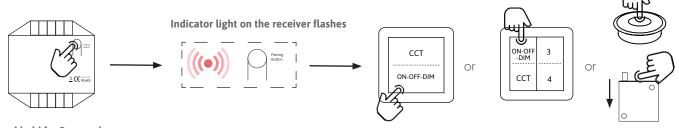
More controls on one receiver

a maximum of 10 PushPower control units (sensors, push buttons, etc.) can be connected to one receiver.

One control on several receivers

 ${\it 1 PushPower control unit can control any number of receivers} \\ {\it control,}.$

CONNECTING THE CONTROL UNIT & RECEIVER

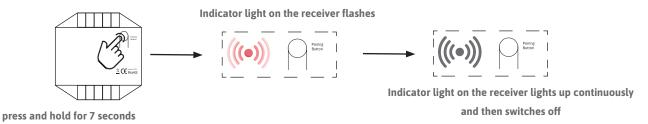


press and hold for 3 seconds

Press any button on a PushPower control unit.

2-way switch (2 options) or 4-way switch (4 options) or press the contact point for sensors

RESET RECEIVER



RoHS (€

SIRO fittings and metal goods factory Spielfeldstrasse 12 4452 Ternberg, Austria Tel . +43 (0)7256.6020.0 Fax . +43 (0)7256.8932 E-mail office@siro.at Web . www.siro.at © 2023 All rights reserved. All rights reserved