




SL-PP55W2K60

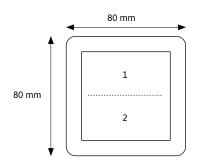
2-way switch for 55 mm frame





SWITCH CONSTRUCTION 1 Base

- plate
- 2 Cover frame
- 3 Radio module
- 4 Rocker (2-way)



PRODUCT FEATURES

- 2-way switch for controlling SIRO PUSHPOWER receivers ▶
- Also suitable for many 55 mm switch frame systems.
- No battery and no wiring necessary! ▶
- Battery-free device without external power supply. ▶
- Transmission energy is generated from mechanical energy when • the rocker is actuated.
- Radio-based range up to 80 meters. ▶
- ▶ 1 button can be connected to any number of Push Power Receivers.
- A changeover switch function is provided when several switches are used. •
- Two independent MONO areas or one DUO area can be controlled. ▶
- Available in white (K60) and black (K1) versions
- Frame and base plate included in the scope of delivery.

ASSEMBLY

- On appliance box according to DIN 49073 or on smooth, flat surfaces by screwing or gluing.
- 1. The substrate is clean, grease-free and stable.
 - 2. Press the base plate (1) onto the adhesive points or fix it with screws.
 - 3. Place the cover frame (2) on the base plate.
 - 4. Attach the radio module (3).
 - 5. Attach the rocker (4).

DIMENSIONS

- Switch incl. frame (LxWxH): 80 x 80 x 17 mm
 - Switch without frame (LxWxH): 55 x 55 x 17 mm

TECHNICAL FEATURES

- Transfer protocol: RF 433 mhz
- Range (without mesh): 30 meters (indoors)
- IP Rating: IP20

SAFETY AND INSTALLATION INSTRUCTIONS

- This product is not a toy and is not suitable for children! ▶
- The installation must be carried out without tension!
- The SIRO LED system is only suitable for indoor use. Unprotected outdoor use is not permitted. Contact with moisture must be avoided at all costs!

RoHS CE Must not be disposed of with household waste. Must not be disposed of in household waste.

SIRO fittings and metal goods factory Spielfeldstrasse 12 4452 Ternberg, Austria

Tel.+43 (0)7256.6020.0 Fax . +43 (0)7256.8932 E-mail office@siro.at Web, www.siro.at

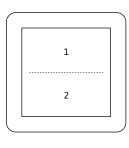
© 2023 All rights reserved. All rights reserved

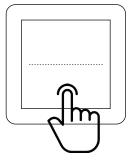


GENERAL FUNCTIONS

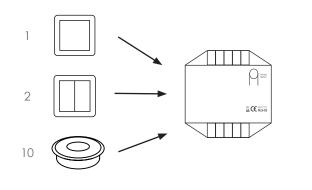
1, 2
Single click:
Click and hold:
Click and hold when switched off:

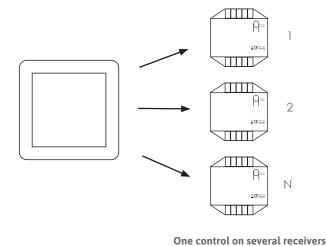
2-way buttons Switching on or off Dimming 0 - 100% Night mode (5% brightness)





POSSIBLE COMBINATIONS



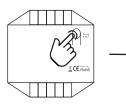


1 PushPower control unit can control any number of receivers.

More controls on one receiver

a maximum of 10 PushPower control units (sensors, push buttons, etc.) can be connected to one receiver.

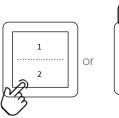
CONNECTING THE CONTROL UNIT & RECEIVER



press and hold for 3 seconds

Indicator light on the receiver flashes







or

Press any button on a PushPower control unit.

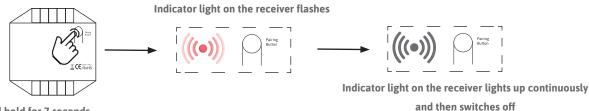
1 3

2

4

2-way switch (2 options) or 4-way switch (4 options) or press the contact point for sensors

RESET RECEIVER



press and hold for 7 seconds

RoHS **C**€

Must not be disposed of with household waste. Must not be disposed of in household waste.

SIRO fittings and metal goods factory Spielfeldstrasse 12 4452 Ternberg, Austria

Tel. +43 (0)7256.6020.0 Fax . +43 (0)7256.8932 E-mail office@siro.at Web.www.siro.at

© 2023 All rights reserved. All rights reserved

